



wienet SWITCHES

SECURELY NETWORKED

Robust industrial networking solutions for flexible, secure distribution and management of data packets.

HELLO WIELAND ELECTRIC

Tradition and innovation - Wieland is representing the synergy of these two guiding principles for more than 100 years.

At Wieland Electric, we are proud to be the world market leader in electrical connections, and have been focusing on safe and innovative technologies since our founding.

The beginnings of our success lie in the legendary Wieland Clamp, the first-ever safe electrical connector. Since then, innovation has pushed us to develop safer and more efficient ways to electrify the world.

Expanding from a component-only manufacturer, we are now one of the leading suppliers of innovative, future-oriented, and complete electrical solutions. We divide our focus into two main areas, Building and Industry. Our Building Solutions focus on decentralized power distribution and pluggable connections in all kinds of architectures and infrastructures. From in-store displays and lighting to hospitals and airports, and any structure in between – you build it, we power it! Our Industry Solutions center around functional safety for machines, industrial networking (IIoT and VPN), and power distribution. At Wieland, we keep your productivity going in mechanical engineering, wind power, material handling, thermo-processing, HVAC, and many other industries.

We are at our customers' side in every step of the project, right from the start.

Our experts offer consulting, on-site services, and technical support. We see ourselves as service providers, trainers and subject-matter experts.



1910

Founded in Bamberg



1600+

Employees worldwide



Production

sites




70+

Countries worldwide



CONTENTS

04	Industrial network technology for various applications
06	wienet Power over Ethernet
07	wienet Wireless
80	wienet Fiber Optics
09	wienet Switches – Increased requirements
10	wienet Managed Switches
12	wienet Industrial Ethernet Switches
14	Order overview of switches + WLAN Access Points
20	Unmanaged Fast Ethernet Switches wienet UMS series
24	Unmanaged Fast Ethernet Switches wienet UMS-G serie
28	Unmanaged Fast Ethernet Switches wienet UMS-A series
32	Managed Industrial Protocol Switches wienet FS series
36	wienet Layer 2 Managed Switches
38	Managed Fast Ethernet Switches wienet L2MS series
42	Managed Gigabit Switches wienet L2MS-G series
46	wienet SFP Transceiver
48	wienet WLAN Access Point
53	Accessories
54	Information and contact





INDUSTRIAL **NETWORK TECHNOLOGY** FOR DIVERSE APPLICATIONS.

Modern machines and systems are placing increasingly higher demands on the performance of communication networks. Greater amounts of data from devices within a network are being stored on a server for analysis purposes.

Our wienet product range allows you to organize data traffic within your Ethernet network, and also monitor data leaving the network. Prioritizing data packets and a fail-safe hardware basis play a key role in this process. All devices in the wienet product range are designed to be robust and are best-suited for industrial environments.

SPECIALLY SUITABLE FOR

- + Machine networking
- + Harsh industrial environments
- + Active monitoring



PRODUCTS FOR:

- + INDUSTRIAL

 COMMUNICATION
- + NETWORK
 MONITORING
- + SECURE DATA TRANSMISSION
- + WIRELESS DEVICE ACCESS

WIENET POWER OVER ETHERNET

Power over Ethernet (PoE) technology makes it easier to set up networks. The same Ethernet cabling is used for both the power supply and data transmission. This technology enables the simplest possible installation or expansion of new or existing networks.

PoE is an intelligent and extensive technology for the power supply. Only suitable consumers are supplied with the required voltage and monitored as well. In case of malfunctions, such as short-circuit or overload, or in case of a physical

supply isolation, the components supplied with voltage are shutdown automatically.

This function can also be used for the very simple and, above all, efficient, remote control and monitoring of consumers.

wienet Power over Ethernet switches enable energy and data to be transferred, in accordance with IEEE 802.3, on one Ethernet line.



SUITABLE FOR

- + IP network cameras
- + WLAN access points
- + VoIP telephony
- + Scanners and RFID sensors
- + Anywhere where voltage supply for network devices is difficult

WIENET WIRELESS

Radio technology (WLAN) is gaining increasing importance both in electronic devices and throughout the plant and machinery engineering sector as a whole. No matter whether Industrial Internet of Things (IIoT), Machine to Machine (M2M), authentication, tracking, tracing, monitoring or remote control.

With Wireless Local Area Network (WLAN), high-frequency radio waves are used instead of wires as the transmission medium for data and communication. Because wired network devices are connected to the Internet via cables, WLAN is a flexible data communication system that is implemented as an expansion or as an alternative to wired LANs. WLAN normally offers a connection to the wider network

via one access point. This gives users the option of move within a local coverage area while remaining connected to the network.

Access Points from the wienet product range allow various devices to make a WLAN connection to the network via one Ethernet interface, or to connect various WLAN/LAN networks to one another.

This connection is configured by means of a password-protected web interface. The web interface offers detailed statistics on the activities of the Access Point concerned, and also on the signal strength, and delivers a detailed report.



SUITABLE FOR

- + Expanding an Ethernet cable network with WLAN functionality
- + Integrating wired network devices (e.g. PLC controls) into an existing WLAN
- + Replacement of network connections that are difficult to wire with transparent WLAN bridges
- + Expansion of existing WLAN networks



WIENET FIBER OPTICS

Modern communication and information technology demands increasingly larger transmission bandwidths and booster-free, bridgeable section lengths. The requirements for interference resistance are increasing alongside rising disturbance levels. These potentially conflicting demands can only be properly fulfilled with message transmission over fiber optic cables (FOC).

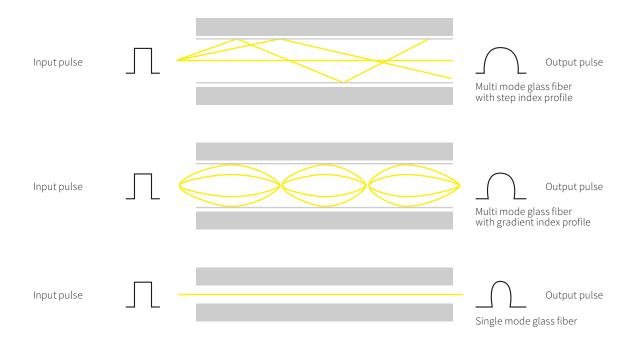


REALIZABLE LENGTHS WITH FIBER-OPTIC TECHNOLOGY

Fiber	Without connectors	One additional connector	Two additional connectors
Plastic Optical Fiber (POF)	50 m	43.5 m	37 m
Plastic Cladded Fiber (PCF)	100 m	100 m	100 m
Multi mode glass fiber	10 km	10 km	10 km
Single mode glass fiber	80 km	80 km	80 km

THE BENEFITS TO YOU:

- + Ideal for long transmission sections and high bandwidths
- + EMC problems are avoided
- + Galvanically isolated potentials
- + Lightning and explosion protection, tap-proof
- + No crosstalk between the fibers
- + SFP modules for the correct FOC connection



INCREASED REQUIREMENTS

Applications in harsh industrial environments require correspondingly robust and reliable network infrastructure. wienet switches therefore boast features that go above and beyond the standard.

Industrial Ethernet differs from the conventional network infrastructure in that it has to meet higher requirements for the communication devices used.

These requirements include:

- Installation conditions
- Ambient conditions
- Protocols
- Certificates / Approvals

The Industrial Ethernet Switches fulfill such requirements, including:

- Use in the expanded temperature range
- Reliable, redundant power supply for interruption-free communication
- High resistance to electromagnetic disruptions
- Immunity to vibrations and impacts
- Compliance with various certification standards



REDUNDANT POWER SUPPLY INPUTS FOR INDUSTRIAL APPLICATIONS

Two independent power supply inputs ensure the reliable function of the industrial network. All wienet switches have a broad input voltage range.



USE UNDER EXTREME TEMPERATURE CONDITIONS

Extreme operating conditions often prevail in industrial environments. This calls for devices that work cleanly even under severe temperature fluctuations. Most wienet switches have a broad temperature operating range from -40 °C to +75 °C, allowing highly diverse network applications to be realized.



CERTIFIED TO INDUSTRIAL STANDARDS

The robust designs of Wieland Switches are able to achieve a very high standard with respect to electromagnetic compatibility. Many switches are certified to Level 3.

The majority of wienet switches are certified to higher levels and suitable for use with Profinet, Ethernet IP and Modbus TCP protocols.





Backup Power supply









WIENET MANAGED SWITCHES

wienet Managed Switches achieve the best possible control and diagnosis of industrial Ethernet networks. Configurable ring structures allow redundant topologies and increase the availability of the network.

Integrated Ethernet technologies such as VLAN Tagging, Quality of Service or Port Trunking offer various ways of optimizing the network. With Power over Ethernet (PoE), the ports of the Ethernet switches also supply connected devices with energy at the same time. All switches are certified for use in Profinet networks (Conformance Class A and B) by the PNO (Profinet User Organization). Diverse port variants from 10/100 Base-T(X) RJ45 ports to variable SFP ports through to Gigabit-combi ports allow the selected switches to be optimally adapted to the application environment.






- + More data flow control in the network
- + Data flow optimization through segmentation via VLANs
- + Ethernet packet prioritization for data with real-time requirement
- + PoE+ support, i.e. full 30 W on every PoE port
- + Suitable for Profinet up to CC-B and Ethernet IP
- + EMC Level 3 for highest industry requirements
- + Various possible ways of creating redundant ring topologies

MAXIMUM AVAILABILITY + FAIL SAFE

RING REDUNDANCY

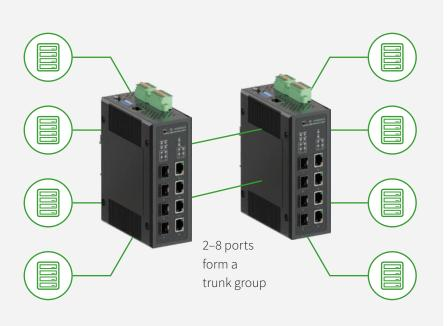
Enables the network to recover autonomously in the event of a connection failure. This ensures maximum availability in industrial network applications. There are various protocols with advantages and disadvantages.

wienet Managed Switches support: ERPS, MRP (for ProfiNet networks), RSTP, STP



PORT TRUNKING TO INCREASE BANDWIDTH

The Link Aggregation Control Protocol (LACP) standardized in IEEE 802.3ad allows multiple several physical LAN interfaces to be bundled into one logical channel. This increases the data throughput and the fail safe rates compared to a simple network interface. With wienet Managed Switches, up to eight ports can be amalgamated into one logical channel.





WIENET INDUSTRIAL ETHERNET SWITCHES

Ethernet connections are part of many areas of life. The communication between components in automation technology is being increasingly realized using industrial Ethernet, a technology that is becoming more and more prevalent. Ethernet switches are now widely used for the secure networking and coupling between machines or within the system. The common goal of manufacturer and user is to design the networking and configuration of the components more simply and more effectively, and to systematically manage the data flow.

Industrial switches differ from normal switches in various features, all of which are extremely relevant to the industry. With this type of installation, they are usually mounted on a DIN top-hat rail, extended temperature ranges and sometimes redundant power inputs. They are also usually smaller, so they can be accommodated in applications with limited installation space.



- + Redundant power supply
- + Full compatibility in accordance with IEEE 802.3, incl. Autocrossing, Autonegotiation, Autosensing, Autopolarity
- + Complete diagnosis display via various LEDs
- + Compact, robust design
- + Top-hat rail mounting or screw fastening
- + High protection class (IP30)
- + PoE variants
- + Advanced variants (QoS, Jumbo Frame)

FUNCTIONS MATRIX

		MODEL	OPTIONAL
	GED	WIENET UMS SERIES UNMANAGED SWITCHES	POE PORTS
	UNMANAGE	WIENET UMS-G SERIES UNMANAGED SWITCHES GIGABIT	POE PORTS
COMPLEXITY	N N	WIENET UMS-A SERIES UNMANAGED SWITCHES ADVANCED	POE & SFP PORTS
СОМРІ	ED	WIENET FS SERIES FIELDBUS SWITCHES	
	MANAGE	WIENET L2MS SERIES LAYER 2 MANAGED SWITCHES	POE & SFP PORTS
	M	WIENET L2MS-G SERIES LAYER 2 MANAGED SWITCHES GIGABIT	POE & SFP PORTS

UNMANAGED SWITCHES ARE IDEAL FOR:

- + Quick, simple commissioning
- + Small networks (manageable data volumes)
- + Use in restricted areas
- + Simple interface conversion
- + Applications without the need for remote diagnosis
- + Cost-effective applications

MANAGED SWITCHES ARE REQUIRED WHEN:

- + Remote diagnosis is required
- + Switches are integrated in a monitoring system
- + A detailed assessment of internal statistics is required
- + In constantly expanding networks, monitoring is desirable and early fault detection is required in case of malfunction
- + LAN traffic has to be prioritized to safeguard the most important information

WIENET UNMANAGED SWITCHES

FAST ETHERNETSWITCHES UMS SERIES



Model	Art. No.	10/100 RJ45 ports
wienet UMS 5	83.040.1001.0	5
wienet UMS 6-L	83.040.0000.1	6
wienet UMS 6	83.040.0000.0	6
wienet UMS 8	83.040.0001.0	8
wienet UMS 4-1FM	83.040.0002.0	4
wienet UMS 4-1FS	83.040.0003.0	4
wienet UMS 8-4PoE	83.040.1203.0	8
wienet UMS 16	83.040.1334.0	16

GIGABITSWITCHES UMS-G SERIES



Model	Art. No.	10/100 RJ45 ports
wienet UMS 5G	83.040.0130.0	-
wienet UMS 5G-4PoE	83.040.0131.1	-
wienet UMS 8G	83.040.0106.0	-

ADVANCED GIGABITSWITCHES UMS-A SERIES



Model	Art. No.	10/100 RJ45 ports
wienet UMSA 8G	83.040.0110.0	-
wienet UMSA 8G-4PoE-24V	83.040.0112.0	-
wienet UMSA 8G-8PoE-24V	83.040.0114.0	-
wienet UMSA 10G-2SFP	83.040.0115.0	-
wienet UMSA 10G-4PoE-2SFP-24V	83.040.0117.0	-
wienet UMSA 10G-8PoE-2SFP-24V	83.040.0119.0	-



10/100/1000 RJ45 ports	FOC ports	PoE ports	Dimensions W x H x D (mm)
-	-	-	30 x 120 x 95
-	-	-	45 x 90 x 80
-	-	-	45.3 x 90 x 90.5
-	-	-	45.3 x 90 x 90.5
-	1 x ST (multi mode)	-	45.3 x 90 x 90.5
-	1 x SC (single mode)	-	45.3 x 90 x 90.5
-	-	4	48.6 x 140 x 95
-	-	-	74 x 120 x 84



10/100/1000 RJ45 ports	SFP ports	PoE ports	Dimensions W x H x D (mm)
5	-	-	32 x 90 x 110
5	-	4	45.3 x 90 x 110
8	-	-	45.3 x 90 x 90.5



10/100/1000 RJ45 ports	SFP ports	PoE ports	Dimensions W x H x D (mm)
8	-	-	54 x 145 x 113
8	-	4	54 x 145 x 113
8	-	8	54 x 145 x 113
8	2	-	54 x 145 x 113
8	2	4	54 x 145 x 113
8	2	8	54 x 145 x 113



WIENET MANAGED SWITCHES

INDUSTRIAL PROTOCOL SWITCHES FS SERIES



Model	Art. No.	10/100 RJ45 ports
wienet FS 8-EI	83.040.1500.0	8
wienet FS 8-PN	83.040.1510.0	8
wienet FS 16-PN	83.040.1511.0	16

FAST ETHERNETSWITCHES L2MS SERIES



Model	Art. No.	10/100 RJ45 ports
wienet L2MS 6-2SFP	83.040.0200.0	4
wienet L2MS 6-4PoE-2SFP	83.040.0201.0	4
wienet L2MS 8-4G-4SFP	83.040.0210.0	4
wienet L2MS 8-4G-4PoE-4SFP	83.040.0211.0	4
wienet L2MS 12-4G-4SFP	83.040.0220.0	8
wienet L2MS 12-4G-4PoE-4SFP	83.040.0221.0	8
wienet L2MS 12-4G-8PoE-4SFP	83.040.0222.0	8
wienet L2MS 20-4G-4SFP	83.040.0223.0	16

^{*}Combo-Ports: Port number as 10/100/100 RJ45 port or SFP port

GIGABITSWITCHES L2MS-G SERIES



Model	Art. No.
wienet L2MS 4G	83.040.0300.0
wienet L2MS 4G-4PoE	83.040.0301.0
wienet L2MS 4G-2SFP	83.040.0302.0
wienet L2MS 4G-2PoE-2SFP	83.040.0303.0
wienet L2MS 8G	83.040.0310.0
wienet L2MS 8G-4SFP	83.040.0312.0
wienet L2MS 8G-4PoE-4SFP	83.040.0313.0
wienet L2MS 8G-8PoE	83.040.0314.0

16 · Wienet Subject to technical modifications



10/100/1000 RJ45 ports	SFP ports	PoE ports	Additional info	Dimensions W x H x D (mm)
-	-	-	Ethernet IP	43 x 120 x 84
-	-	-	ProfiNET	43 x 120 x 84
-	-	-	ProfiNET	74 x 120 x 84



10/100/1000 RJ45 ports	SFP ports	PoE ports	Dimensions W x H x D (mm)
-	2	-	60.3 x 137.9 x 164
-	2	4	60.3 x 137.9 x 164
(4)*	(4)*	-	60.3 x 137.9 x 164
(4)*	(4)*	4	60.3 x 137.9 x 164
(4)*	(4)*	-	60.3 x 137.9 x 164
(4)*	(4)*	4	60.3 x 137.9 x 164
(4)*	(4)*	8	60.3 x 137.9 x 164
(4)*	(4)*	-	78 x 137.9 x 164



10/100/1000 RJ45 ports	SFP ports	PoE ports	Dimensions W x H x D (mm)
4	-	-	54 x 113 x 145
4	-	4	54 x 113 x 145
2	2	-	54 x 113 x 145
2	2	2	54 x 113 x 145
8	-	-	54 x 113 x 145
4	4	-	54 x 113 x 145
4	4	4	54 x 113 x 145
8	-	8	54 x 113 x 145



WIENET ACCESSORIES

SFP TRANSCEIVER



Model	Art. No.	
wienet SFP F MM LED	83.040.0700.0	
wienet SFP F SM FP	83.040.0701.0	
wienet SFP G MM VCSEL	83.040.0710.0	
wienet SFP G MM FP	83.040.0711.0	
wienet SFP G SM FP	83.040.0712.0	
wienet SFP G SM DFB	83.040.0713.0	
wienet SFP G RJ45	83.040.0714.0	
wienet SFP F/E (auto-neg) RJ45	83.040.0715.0	

WIENET WLAN ACCESS POINT

WLAN ACCESS POINT



Model	Art. No.
wienet AP-ETH-A	83.040.0050.0
wienet AP-ETH-A-A	83.040.0051.0
wienet AP 3P ETH -A	83.040.0052.0
wienet AP 3P ETH-A-A	83.040.0053.0

WLAN ACCESS POINT ACCESSORIES





Model	Art. No.
wienet Antenne 15854v2 WIFI	F0.000.0037.4
wienet Antenne 15874v2 WIFI	F0.000.0037.5

ACCESSORIES



Art. No.
78.999.4x00.0
78.999.4X00.0



Media type	Data rate
Glass fiber multi mode (1310 nm)	155 Mbps
Glass fiber single mode (1310 nm)	155 Mbps
Glass fiber multi mode (850 nm)	1250 Mbps
Glass fiber multi mode (1310 nm)	1250 Mbps
Glass fiber single mode (1310 nm)	1250 Mbps
Glass fiber single mode (1310 nm)	1250 Mbps
Copper	1000 Mbps
Copper	10/100/1000 Mbps



Number of RJ45 ports	Antenna	Dimensions W x H x D (mm)
1	Integrated	48.5 x 109 x 76.5
1	External via SMA socket	48.5 x 109 x 76.5
3	Integrated	48.5 x 109 x 76.5
3	External via SMA socket	48.5 x 109 x 76.5



Connection	Mounting method	Dimensions W x H x D (mm)	
SMA / M-RP	Magnetic holder	29 x 223 x 29	
SMA/R	Mast and wall	48 x 82 x 48	



Description

Patch-cables RJ45, different lengths (x = m see chart)



UNMANAGED FAST ETHERNET SWITCHES WIENET UMS SERIES

wienet Unmanaged Fast Ethernet Switches cover standard functions, and are therefore a simple Plug & Play solution.

They are best suited for entry into industrial ethernet networks and an ideal and cost-effective solution for applications with manageable device subscribers having a low data flow.





- + Allow communication between Ethernet-capable devices
- + Relay information to the correct destination
- + Are supplied with fixed configuration
- + Do not support any Internet Group Management Protocol (IGMP)
- + Connect peripheral devices in network extensions
- + Small, autonomous networks with just a few components
- + Star-topology network installation within the control panel



PERFORMANCE FEATURES

+ Switch method: Store and forward switching mode+ Switch functions: Autocrossing, Autonegotiation

+ Power supply: Redundant power supply

+ Bandwidth: Fast Ethernet

+ Connection: Pluggable terminals

+ Number of ports: 5 to 16 ports

+ Installation: Top hat rail mounting



UNMANAGED FAST ETHERNET SWITCHES · WIENET UMS TECHNICAL DATA









Description	wienet UMS 5-W	wienet UMS 6-L	wienet UMS 6	wienet UMS 8	
Art. No.	83.040.1001.0	83.040.0000.1	83.040.0000.0	83.040.0001.0	
Technical data Ethernet					
Number of ports	5	6	6	8	
10/100 RJ45	5	6	6	8	
SFP	-	-	-	-	
PoE	-	-	-	-	

Switch properties

Striten properties				
Transmission type	Store and Forward	Store and Forward	Store and Forward	Store and Forward
Autonegotiation	Yes	Yes	Yes	Yes
Autosensing	Yes	Yes	Yes	Yes
Autopolarity	Yes	Yes	Yes	Yes
Communication	Full Duplex / Half Duplex			
Ethernet Standards IEEE	802.3/802.3u/802.3x	802.3/802.3u/802.3x	802.3/802.3u/802.3x	802.3/802.3u/802.3x
Transmission length	100 m	100 m	100 m	100 m
Topology	Line, star, mesh	Line, star, mesh	Line, star, mesh	Line, star, mesh

Technical features

Operating voltage minmax.	12 - 48 V DC	9 - 30 V DC	9 - 30 V DC	9 - 30 V DC
Redundant power supply	2 power inputs	2 power inputs	2 power inputs	2 power inputs
Power consumption max.	4.5 W	4.5 W	4.5 W	4.5 W
Output with PoE ports max.	-	-	-	-
Operating temperature minmax.	-40 °C+75 °C	0°C+60°C	-10 °C+70 °C	-10 °C+70 °C
Storage temperature minmax.	-40 °C+85 °C	-20 °C+70 °C	-40 °C+85 °C	-40 °C+85 °C
Rel. humidity during operation minmax. (non-condensing)	10 - 95 %	5 - 95 %	5 - 95 %	5 - 95 %
Terminal type	Plug-in screw terminal	Push-in terminal, pluggable	Push-in terminal, pluggable	Push-in terminal, pluggable

Dimensions

Width (mm)	30	45	45.3	45.3
Height (mm)	120	90	90	90
Depth (mm)	95	80	80	80
Weight	approx. 255 g	approx. 160 g	approx. 260 g	Approx. 270 g

22 · wienet Subject to technical modifications

UNMANAGED FAST ETHERNET SWITCHES · WIENET UMS TECHNICAL DATA









Description	wienet UMS 4-1FM	wienet UMS 4-1FS	wienet UMS 8-4PoE-W	wienet LMS 16-W
Art. No.	83.040.0002.0	83.040.0003.0	83.040.1203.0	83.040.1334.0
Technical data Ethernet				
Number of ports	4	4	8	16
10/100 RJ45	4	4	8	16
FOC ports	1x ST (multi mode)	1x SC (single mode)	-	-
PoE	-	-	4	-

Switch properties

Switch properties				
Transmission type	Store and Forward	Store and Forward	Store and Forward	Store and Forward
Autonegotiation	Yes	Yes	Yes	Yes
Autosensing	Yes	Yes	Yes	Yes
Autopolarity	Yes	Yes	Yes	Yes
Communication	Full Duplex / Half Duplex			
Ethernet Standards IEEE	802.3/802.3u/802.3x	802.3/802.3u/802.3x	802.3/802.3u/802.3x	802.3/802.3u/802.3x
Transmission length	2 km	20 km	100 m	100 m
Topology	Line, star, mesh	Line, star, mesh	Line, star, mesh	Line, star, mesh

Technical features

Operating voltage minmax.	9 - 30 V DC	9 - 30 V DC	24/48 V DC	8.4 - 52.8 V DC
Redundant power supply	2 power inputs	2 power inputs	2 power inputs	2 power inputs
Power consumption max.	4.5 W	4.5 W	72 W (at 48 V DC)	3.84 W
Output with PoE ports max.	-	-	65 W	-
Operating temperature minmax.	-10 °C+70 °C	-10 °C+70 °C	-40 °C+75 °C	-40 °C+75 °C
Storage temperature minmax.	-40 °C+85 °C	-40 °C+85 °C	-40 °C+85 °C	-40 °C+85 °C
Rel. humidity during operation minmax. (non-condensing)	5 - 95 %	5 - 95 %	5 - 95 %	10 - 95 %
Terminal type	Push-in terminal, pluggable	Push-in terminal, pluggable	Plug-in screw terminal	Plug-in screw terminal

Dimensions

Width (mm)	45.3	45.3	48.6	74
Height (mm)	90	90	140	120
Depth (mm)	80	80	95	84
Weight	approx. 260 g	approx. 260 g	approx. 700 g	approx. 700 g

GENERAL TECHNICAL DATA FO	GENERAL TECHNICAL DATA FOR THE SERIES			
Mounting method	Top-hat rail/screw fastening			
Protection class	IP30/IP40			
Housing material	Aluminum (excluding wienet UMS 6-L with plastic housing)			
Diagnosis display	LEDs			
RoHs	Yes			
Norms and approvals	FCC Part 15 Class A, CE, UL, cULus			

UNMANAGED GIGABIT SWITCHES WIENET UMS-G SERIES

The wienet Gigabit Ethernet Switches series was designed primarily to satisfy the requirements of high-performance IP devices. Through the option of Power over Ethernet ports, end devices such as cameras can be supplied via the same transmission medium.





- + Allow communication between Ethernet-capable devices
- + Relay information to the correct destination
- + Are supplied with fixed configuration
- + Full gigabit power on all ports
- + Connect peripheral devices in network extensions
- + PoE+ support, i.e. full 30 Watt on every PoE port
- + Star-topology network installation within the control panel



PERFORMANCE FEATURES

+ Switch method: Store and forward switching mode

+ Switch functions: Autocrossing, Autonegotiation

+ Power supply: Redundant power supply

+ Bandwidth: Fast Ethernet & Gigabit Ethernet

+ Connection: Pluggable terminals

+ Number of ports: 5 to 8 ports

+ Installation: Top hat rail mounting



UNMANAGED GIGABIT SWITCHES · **WIENET** UMS-G **TECHNICAL DATA**







Description	wienet UMS 5G	wienet UMS 5G-4PoE	wienet UMS 8G	
Art. No.	83.040.0130.0	83.040.0131.0	83.040.0106.0	
Technical data Ethernet				
Number of ports	5	5	8	
10/100 RJ45	5	5	8	
SFP	-	-	-	
PoE	-	4	-	

Switch properties

Switch properties			
Transmission type	Store and Forward	Store and Forward	Store and Forward
Autonegotiation	Yes	Yes	Yes
Autocrossing (MDI/MDI-X)	Yes	Yes	Yes
Autosensing	Yes	Yes	Yes
Autopolarity	Yes	Yes	Yes
Communication	Full Duplex / Half Duplex	Full Duplex / Half Duplex	Full Duplex / Half Duplex
Ethernet Standards IEEE	802.3/802.3u/802.3x/802.3ab/ 802.3z/802.1Q/802.1p/802.3az	802.3/802.3u/802.3x/802.3ab/ 802.3z/802.1Q/802.1p/802.3az	802.3/802.3u/802.3x/802.3ab
Transmission length	100 m	100 m	100 m
Topology	Line, star, mesh	Line, star, mesh	Line, star, mesh
LLDP (Link Layer Discovery Protocol)	Forwarding	Forwarding	-

Technical features

Operating voltage minmax.	12 to 52 V DC	12 - 52 V DC	9 - 30 V DC
Redundant power supply	2 power inputs	2 power inputs	2 power inputs
Power consumption max.	4.5 W	6 W	4.5 W
Output with PoE ports max.	-	120 W	-
Relay output max.	0.5 A / 24 V DC	0.5 A / 24 V DC	-
Operating temperature minmax.	-40 °C+70 °C	-40 °C+70 °C	-10 °C+70 °C
Storage temperature minmax.	-40 °C+85 °C	-40 °C+85 °C	-40 °C+85 °C
Rel. humidity during operation minmax. (non-condensing)	5 - 95 %	5 - 95 %	5 - 95 %
Terminal type	Push-in terminal, pluggable	Push-in terminal, pluggable	Push-in terminal, pluggable

Dimensions

Width (mm)	32	45.4	45
Height (mm)	90	110	90
Depth (mm)	110	90	90.5
Weight	approx. 420 g	approx. 420 g	approx. 255 g

GENERAL TECHNICAL DATA FO	OR THE SERIES
Mounting method	Top-hat rail/screw fastening
Protection class	IP30
Housing material	Aluminum
Diagnosis display	LEDs
RoHs	Yes
Norms and approvals	FCC Part 15 Class A, CE, UL, cULus
	UL61010-2-201, ULC1D2/ATEX Zone 2

26 · wienet Subject to technical modifications



UNMANAGED ADVANCED GIGABIT SWITCHES WIENET UMS-A SERIES

The wienet Unmanaged Advanced Gigabit Switches series is set apart especially by the broader function range compared to standard unmanaged switches. This switch series is ideally suited for challenging industrial applications, supporting a broad temperature range of -40 °C to +75 °C. As part of its compact design, this switch series is available with a voltage booster for PoE end devices. The PoE Voltage Boost increases the input voltage to the PoE+level to supply end devices with Power over Ethernet. This eliminates the need for additional, separate power supplies, which can often be expensive and bulky.





- + Allow communication between Ethernet-capable devices
- + Relay information to the correct destination
- + Are supplied with fixed configuration
- + Power over Ethernet Voltage Boost for PoE+ applications
- + Supports data flow control
- + Small, autonomous networks with just a few components
- + Star-topology network installation within the control panel
- + Multi-functional SFP ports for flexible FOC applications (primarily for fast Uplink function)



PERFORMANCE FEATURES

+ Switch method: Store and forward switching mode

+ Switch functions: Autocrossing, Autonegotiation

+ Power supply: Redundant power supply

+ Bandwidth: Gigabit Ethernet

+ Connection: Pluggable terminals

+ Number of ports: 8 (10) ports + Ambient temperature: -40 °C to +75 °C

+ Installation: Top hat rail mounting



UNMANAGED ADVANCED GIGABIT SWITCHES **WIENET** UMS-A · **TECHNICAL DATA**







Description	wienet UMSA 8G	wienet UMSA 8G-4PoE-24V	wienet UMSA 8G-8PoE-24V
Art. No.	83.040.0110.0	83.040.0112.0	83.040.0114.0
Technical data Ethernet			
Number of ports	8	8	8
10/100 RJ45	-	-	-
10/100/1000 RJ45	8	8	8
SFP	-	-	-
PoE	-	4	8

Switch properties

Switch properties			
Transmission type	Store and Forward	Store and Forward	Store and Forward
Autocrossing (MDI/MDI-X)	Yes	Yes	Yes
Communication	Full Duplex / Half Duplex	Full Duplex / Half Duplex	Full Duplex / Half Duplex
Ethernet Standards IEEE	802.3/802.3u/802.3x/802.3ab/ 802.3af/802.1Q/802.1p/802.3az	802.3/802.3u/802.3x/802.3ab/ 802.3af/802.1Q/802.1p/802.3az	802.3/802.3u/802.3x/802.3ab/ 802.3af/802.1Q/802.1p/802.3az
Transmission length	100 m	100 m	100 m
Topology	Lines, star, mains, ring, meshes	Lines, star, mains, ring, meshes	Lines, star, mains, ring, meshes
Packet Buffer Size	2 Mbits	2 Mbits	2 Mbits
Data flow control	Back pressure and pause frame- based flow control schemes	Back pressure and pause frame- based flow control schemes	Back pressure and pause frame- based flow control schemes
MAC Address Table	16 K	16 K	16 K
Jumbo frame	10K Bytes	10K Bytes	10K Bytes

Technical features

Operating voltage minmax.	12 to 57 V DC	12 - 57 V DC	12 - 57 V DC
Redundant power supply	2 power inputs	2 power inputs	2 power inputs
Output with PoE ports max.	120 W	120 W	120 W
Relay output max.	0.5 A / 24 V DC	0.5 A / 24 V DC	0.5 A / 24 V DC
Operating temperature minmax.	-40 °C+75 °C	-40 °C+75 °C	-40 °C+75 °C
Storage temperature minmax.	-40 °C+85 °C	-20 °C+70 °C	-40 °C+85 °C
Rel. humidity during operation minmax. (non-condensing)	5 - 95 %	5 - 95 %	5 - 95 %
Terminal type	Push-in terminal, pluggable	Push-in terminal, pluggable	Push-in terminal, pluggable

Dimensions

Width (mm)	54	54	54
Height (mm)	145	145	145
Depth (mm)	113	113	113
Weight	approx. 700 g	approx. 700 g	approx. 700 g

GENERAL TECHNICAL DATA FOR THE SERIES		
Mounting method	Top-hat rail	
Protection class	IP30	
Housing material	Aluminum	
Diagnosis display	LEDs	
RoHs	Yes	
Norms and approvals	FCC Part 15 Class A, CE, UL, cULus	

30 · wienet Subject to technical modifications

UNMANAGED ADVANCED GIGABIT SWITCHES **WIENET** UMS-A · **TECHNICAL DATA**







Description	wienet UMSA 10G-2SFP	wienet UMSA 10G-4PoE-2SFP-24V	wienet UMSA 10G-8PoE-2SFP-24V
Art. No.	83.040.0115.0	83.040.0117.0	83.040.0119.0
Technical data Ethernet			
Number of ports	10	10	10
10/100 RJ45	-	-	-
10/100/1000 RJ45	8	8	8
SFP	2	2	2
DoF		1	8

Switch properties

Switch properties			
Transmission type	Store and Forward	Store and Forward	Store and Forward
Autocrossing (MDI/MDI-X)	Yes	Yes	Yes
Communication	Full Duplex / Half Duplex	Full Duplex / Half Duplex	Full Duplex / Half Duplex
Ethernet Standards IEEE	802.3/802.3u/802.3x/802.3ab/ 802.3af/802.1Q/802.1p/802.3az	802.3/802.3u/802.3x/802.3ab/ 802.3af/802.1Q/802.1p/802.3az	802.3/802.3u/802.3x/802.3ab/ 802.3af/802.1Q/802.1p/802.3az
Transmission length	2 km (FOC single mode) / 30 km (FOC multi mode)	2 km (FOC single mode) / 30 km (FOC multi mode)	2 km (FOC single mode) / 30 km (FOC multi mode)
Topology	Lines, star, mains, ring, meshes	Lines, star, mains, ring, meshes	Lines, star, mains, ring, meshes
Packet Buffer Size	2 Mbits	2 Mbits	2 Mbits
Data flow control	Back pressure and pause frame- based flow control schemes	Back pressure and pause frame- based flow control schemes	Back pressure and pause frame- based flow control schemes
MAC Address Table	16 K	16 K	16 K
Jumbo frame	10K Bytes	10K Bytes	10K Bytes

Technical features

recilificative			
Operating voltage minmax.	12 to 57 V DC	12 - 57 V DC	12 - 57 V DC
Redundant power supply	2 power inputs	2 power inputs	2 power inputs
Output with PoE ports max.	120 W	120 W	120 W
Relay output max.	0.5 A / 24 V DC	0.5 A / 24 V DC	0.5 A / 24 V DC
Operating temperature minmax.	-40 °C+75 °C	-40 °C+75 °C	-40 °C+75 °C
Storage temperature minmax.	-40 °C+85 °C	-40 °C+85 °C	-40 °C+85 °C
Rel. humidity during operation minmax. (non-condensing)	5 - 95 %	5 - 95 %	5 - 95 %
Terminal type	Push-in terminal, pluggable	Push-in terminal, pluggable	Push-in terminal, pluggable

Dimensions

Width (mm)	54	54	54
Height (mm)	145	145	145
Depth (mm)	113	113	113
Weight	approx. 700 g	approx. 700 g	approx. 700 g

GENERAL TECHNICAL DATA FOR THE SERIES		
Mounting method	Top-hat rail	
Protection class	IP30	
Housing material	Aluminum	
Diagnosis display	LEDs	
RoHs	Yes	
Norms and approvals	FCC Part 15 Class A, CE, UL, cULus	

INDUSTRIAL PROTOCOL SWITCHES WIENET FS SERIES

wienet Industrial Protocol Switches make your machinery network part of the entire automation solution within the system environment. The switches are integrated into the hardware planning directly (with Profinet via GSDML file). Using these switches increases the performance level in your industrial Ethernet networks. The comprehensive diagnosis information means you have quality and capacity utilization in your network fully under control at all times.





- + In machinery networks in which PROFINET or Ethernet/IP is used
- + In machinery networks where simple handling of a managed switch is important
- + Are managed switches especially for industrial communication protocols
- + Integrate directly into the automation environment
- + Integrated diagnosis functions up to Ethernet device level and port level



PERFORMANCE FEATURES

Store and forward switching mode + Switch method:

+ Configuration: Web interface

LEDs, web interface, SNMP, bus protocol relay alarm outputs + Diagnosis:

+ Power supply:

Redundant power supply Broad voltage input 8.4 - 52.8 V DC

+ Ambient temperature: -40 °C to +75 °C

+ Number of ports: 8 or 16 ports



wienet · 33 Subject to technical modifications

INDUSTRIAL PROTOCOL SWITCHES · WIENET FS TECHNICAL DATA







Description	wienet FS8-PN	wienet FS16-PN	wienet FS-EI
Art. No.	83.040.1510.0	83.040.1511.0	83.040.1500.0
Technical data Ethernet			
Number of ports	8	16	8
10/100 RJ45	8	16	8
10/ 100 KJ45	O	10	O
Switch properties			
Industrial Ethernet protocol	ProfiNET	ProfiNET	EtherNet/IP
Transmission type	Store and Forward	Store and Forward	Store and Forward
Autonegotiation	Yes	Yes	Yes
Autocrossing (MDI/MDI-X)	Yes	Yes	Yes
Autosensing	Yes	Yes	Yes
Communication	Full Duplex / Half Duplex	Full Duplex / Half Duplex	Full Duplex / Half Duplex
Ethernet Standards IEEE	802.3/802.3u/802.3x/802.1D/ 802.1w/802.1p/802.1Q/ 802.3ad/802.3az	802.3/802.3u/802.3x/802.1D/ 802.1w/802.1p/802.1Q/ 802.3ad/802.3az	802.3/802.3u/802.3x/802.1D/ 802.1w/802.1p/802.1Q/ 802.3ad/802.3az
Topology	Lines, star, mains, ring, meshes	Lines, star, mains, ring, meshes	Lines, star, mains, ring, meshes
Packet Buffer Size	4.1 Mbits	4.1 Mbits	4.1 Mbits
Switch Fabric Speed	3.2 Gbps	3.2 Gbps	3.2 Gbps
Jumbo frame	9216 Bytes	9216 Bytes	9216 Bytes
VLAN	VLAN ID 1-4094	VLAN ID 1-4094	VLAN ID 1-4094
Port Mirroring	Per port, Multi source port	Per port, Multi source port	Per port, Multi source port
IP Multicast	IGMP Snooping v1/v2/v3, MLD Snooping, IGMP Immediate leave	IGMP Snooping v1/v2/v3, MLD Snooping, IGMP Immediate leave	IGMP Snooping v1/v2/v3, MLD Snooping, IGMP Immediate leav
Storm Control	Broadcast, Multicast, Unknown unicast	Broadcast, Multicast, Unknown unicast	Broadcast, Multicast, Unknown unicast
Technical features	0.4.50.0VDC	0.4.50.0000	0.4.50.01/DC
Operating voltage minmax.	8.4 - 52.8 V DC	8.4 - 52.8 V DC	8.4 - 52.8 V DC
Redundant power supply	2 power inputs	2 power inputs	2 power inputs
Power consumption max.	5.2 W	8 W	5.2 W
Relay output max.	0.5 A / 24 V DC	0.5 A / 24 V DC	0.5 A / 24 V DC
Operating temperature minmax.	-40 °C+75 °C	-40 °C+75 °C	-40 °C+75 °C
Storage temperature minmax.	-40 °C+85 °C	-40 °C+85 °C	-40 °C+85 °C
Rel. humidity during operation minmax. (non-condensing)	10 - 95 %	10 - 95 %	10 - 95 %
Terminal type	Plug-in screw terminal	Plug-in screw terminal	Plug-in screw terminal
Dimensions			
Width (mm)	43	74	43
Height (mm)	120	120	120
Therefore (IIIIII)	2.4	2.4	120

GENERAL TECHNICAL DATA FOR THE SERIES		
Mounting method	Top-hat rail	
Protection class	IP30	
Housing material	Aluminum	
Diagnosis display	LEDs	
RoHs	Yes	
Norms and approvals	FCC Part 15 Class A, CE, UL, cULus	

84

approx. 670 g

84

approx. 550 g

Depth (mm)

Weight

84

approx. 550 g



WIENET LAYER 2 MANAGED SWITCHES

QUALITY OF SERVICE (QOS)

IEEE 802.1p describes how data traffic can be prioritized. wienet Managed Switches support QoS, thereby allowing the highest priority data in industrial Ethernet networks to be relayed first at all times. This enhances network performance and ensures that time-critical applications can be communicated as the highest priority.



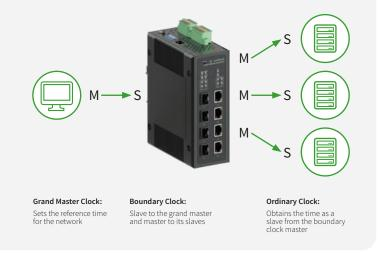


VLAN

Virtual LAN networks (VLAN) allow the segmenting of the network. A VLAN is a logical subnetwork within a switch or an entire physical network. It can extend over multiple switches. wienet Managed Switches relay data packets (Ethernet frames) only to those nodes located in a VLAN. The facility to isolate Ethernet networks with VLANs from one another increases security during the data transmission, thereby offering additional protection from unauthorized access or data traffic.

PRECISION TIME PROTOCOL

IEEE 1588 PTO describes the Precision Time Protocol (PTP). Real-time clocks located at certain nodes are synchronized within a distributed network. wienet Managed Switches support time synchronization according to IEEE 1588 PTP. Consequently, distributed clocks are synchronized to within nanoseconds. This makes wienet Managed Switches the ideal solution for motion control applications as well.





MULTICAST FILTER

IGMP (Internet Group Management Protocol) and GMRP (Generic Multicast Registration Protocol) are protocols which restrict multicast data traffic. Data packets are only forwarded to the end-user devices that actually need them. This reduces unnecessary data traffic on the network.



THE PARTY OF THE P

TOPOLOGY RECOGNITION WITH LLDP

The LLD protocol (Link Layer Discovery Protocol) described in IEEE 802.1 is a Data Link Layer Protocol, which discloses a device's information, such as its IP address, description and functionalities to adjacent devices via the network. wienet Managed Switches fully support LLDP. The network management software "wienet Manager" identifies and manages LLDP-capable devices. "wienet Manager" uses this information to automatically create accurate network topologies and manage information about connected devices.

SEVERAL PATHS LEAD TO THE RIGHT CONFIGURATION

This allows wienet Managed Switches to be simply configured via a web browser, Telnet console, MIB or Hyper Terminal. Various access options can be selected, depending on personal preferences. In addition, the switch configuration can be saved and firmware updates run using these tool.



MANAGED FAST ETHERNET SWITCHES WIENET L2MS SERIES

wienet Managed Fast Ethernet Switches are extremely reliable and error-tolerant Industrial Managed (PoE-) Ethernet Switches. The recovery time of less than 20 ms allows self-repairing redundant backup networks to be realized. With a multi-functional web-based user interface, the switches offer intelligent functions such as Quality of Service (QoS), virtual LAN (VLAN), IGMP, port mirroring and security. The wienet Managed Fast Ethernet series was developed for industrial, robust applications.





- + More data flow control on the network
- + Data flow optimization through segmentation via VLANs
- + Ethernet packet prioritization for data with real-time requirement
- + PoE+ support, i.e. full 30 W on every PoE port
- + Suitable for Profinet up to CC-B and Ethernet IP
- + EMC Level 3 for highest industry requirements
- + Various ways of creating redundant ring topologies
- + Multi-functional SFP ports for flexible FOC applications (primarily for fast Uplink function)



PERFORMANCE FEATURES

Store and forward switching mode + Switch method: Ethernet packet prioritization for data + Prioritization:

with real-time requirement

+ Configuration: Web interface

LEDs, web interface, SNMP, bus protocol, + Diagnosis:

relay alarm outputs

+ Power supply: Redundant power supply

Broad voltage input 9 - 57 V DC

+ Ambient temperature: -40 °C to +75 °C

+ Number of ports: 4 to 12 ports









MANAGED FAST ETHERNET SWITCHES · WIENET L2MS TECHNICAL DATA









Description wienet	L2MS 6-2SFP	L2MS 6-4PoE-2SFP	L2MS 8-4G-4SFP	L2MS 8-4G-4PoE-4SFP
Art. No.	83.040.0200.0	83.040.0201.0	83.040.0210.0	83.040.0211.0
Technical data Ethernet	C	C	0	0
Number of ports	6	6	8	8
10/100 RJ45	4	4	4	4
10/100/1000 RJ45	-	-	(4)*	(4)*
SFP	2	2	(4)*	(4)*
PoE	-	4	-	4
Switch properties				
Transmission type	Store and Forward	Store and Forward	Store and Forward	Store and Forward
Autonegotiation	Yes	Yes	Yes	Yes
Autocrossing (MDI/MDI-X)	Yes	Yes	Yes	Yes
	Yes	Yes	Yes	Yes
Autosensing				
Communication Ethernet Standards IEEE	Full Duplex / Half Duplex 802.3/802.3u/802.3z/ 802.3Q/ 802.3p/802.3x/ 802.3af/802.3at/802.3az/ 802.1D/802.1w/802.1X/ 802.3ad			
Transmission length	100 m	100 m	100 m	100 m
Topology	Lines, star, mains, ring, meshes	Lines, star, mains, ring, meshes	Lines, star, mains, ring, meshes	Lines, star, mains, ring, meshes
Supported protocols	ProfiNet (CC A, CC B), Ethernet-IP, Modbus-TCP			
Packet Buffer Size	12 Mbits	12 Mbits	12 Mbits	12 Mbits
Data flow control	Back pressure and pause frame-based flow control schemes	Back pressure and pause frame-based flow control schemes	Back pressure and pause frame-based flow control schemes	Back pressure and pause frame-based flow control schemes
MAC address table	16K	16K	16K	16K
Priority levels	8	8	8	8
VLAN	VLAN ID 1-4094	VLAN ID 1-4094	VLAN ID 1-4094	VLAN ID 1-4094
Technical features				
Operating voltage minmax.	18 - 30 V DC	9 - 48 V DC	9 - 48 V DC	9 - 48 V DC
Redundant power supply	2 power inputs	2 power inputs	2 power inputs	2 power inputs
Power consumption max.	18 W	18 W	18 W	18 W
Output with PoE ports max.	-	120 W	-	120 W
Relay output max.	2x 2 A / 30 V DC			
Operating temperature minmax.	-20 °C+70 °C	-20 °C+70 °C	-20 °C+70 °C	-20 °C+70 °C
Storage temperature minmax.	-40 °C+85 °C	-40 °C+85 °C	-40 °C+85 °C	-40 °C+85 °C
Rel. humidity during operation minmax. (non-condensing)		5 - 95 %	5 - 95 %	5 - 95 %
Terminal type	Push-in terminal, pluggable	Push-in terminal, pluggable	Push-in terminal, pluggable	Push-in terminal, pluggable
Reset switch	Yes	Yes	Yes	Yes
DIP switch	Yes	Yes	Yes	Yes
Dimensions				
	60.3	co a	60.2	co 2
Width (mm)	60.3	60.3	60.3	60.3
Height (mm)	137.9	137.9	137.9	137.9
Depth (mm)	164	164	164	164
Weight	approx. 1200 g	approx. 1200 g	approx. 1200 g	approx. 1200 g

^{*}Combo-Ports: Port number as 10/100/100 RJ45 port or SFP port

MANAGED FAST ETHERNET SWITCHES · WIENET L2MS TECHNICAL DATA









Description wienet	L2MS 12-4G-4SFP	L2MS 12-4G-4PoE-4SFP	L2MS 12-4G-8PoE-4SFP	L2MS 20-4G-4SFP
Art. No.	83.040.0220.0	83.040.0221.0	83.040.0222.0	83.040.0223.0
Technical data Ethernet				
Number of ports	12	12	12	20
10/100 RJ45	8	8	8	16
10/100/1000 RJ45	(4)*	(4)*	(4)*	(4)*
SFP	(4)*	(4)*	(4)*	(4)*
PoE	-	4	8	-
Switch properties				
Transmission type	Store and Forward	Store and Forward	Store and Forward	Store and Forward
Autonegotiation	Yes	Yes	Yes	Yes
Autocrossing (MDI/MDI-X)	Yes	Yes	Yes	Yes
Autosensing	Yes	Yes	Yes	Yes
Communication	Full Duplex / Half Duplex	Full Duplex / Half Duplex	Full Duplex / Half Duplex	Full Duplex / Half Duplex
Ethernet Standards IEEE	802.3/802.3u/802.3z/ 802.3Q/ 802.3p/802.3x/ 802.3af/802.3at/802.3az/ 802.1D/802.1w/802.1X/ 802.3ad	802.3/802.3u/802.3z/ 802.3Q/ 802.3p/802.3x/ 802.3q/802.3at/802.3az/ 802.1D/802.1w/802.1X/ 802.3ad	802.3/802.3u/802.3z/ 802.3Q/802.3p/802.3x/ 802.3q/802.3at/802.3az/ 802.1D/802.1w/802.1X/ 802.3ad	802.3/802.3u/802.3z/ 802.3Q/ 802.3p/802.3x/ 802.3Q/ 802.3p/802.3x/ 802.3af/802.3at/802.3az/ 802.1D/802.1w/802.1X/ 802.3ad
Transmission length	100 m	100 m	100 m	100 m
Topology	Lines, star, mains, ring, meshes	Lines, star, mains, ring, meshes	Lines, star, mains, ring, meshes	Lines, star, mains, ring, meshes
Supported protocols	ProfiNet (CC A, CC B), Ethernet-IP, Modbus-TCP	ProfiNet (CC A, CC B), Ethernet-IP, Modbus-TCP	ProfiNet (CC A, CC B), Ethernet-IP, Modbus-TCP	ProfiNet (CC A, CC B), Ethernet-IP, Modbus-TCP
Packet Buffer Size	12 Mbits	12 Mbits	12 Mbits	12 Mbits
Data flow control	Back pressure and pause frame-based flow control schemes	Back pressure and pause frame-based flow control schemes	Back pressure and pause frame-based flow control schemes	Back pressure and pause frame-based flow control schemes
MAC address table	16K	16K	16K	16K
Priority levels	8	8	8	8
VLAN	VLAN ID 1-4094	VLAN ID 1-4094	VLAN ID 1-4094	VLAN ID 1-4094
Technical features	10 20 / DC	0 401/DC	0.401/DC	0 401/DC
Operating voltage minmax.	18 - 30 V DC	9 - 48 V DC	9 - 48 V DC	9 - 48 V DC
Redundant power supply	2 power inputs	2 power inputs	2 power inputs	2 power inputs
Power consumption max.	18 W	18 W	18 W	18 W
Output with PoE ports max.	-	120 W	240 W	-
Relay output max.	2x 2 A / 30 V DC	2x 2 A / 30 V DC	2x 2 A / 30 V DC	2x 2 A / 30 V DC
Operating temperature minmax.	-20 °C+70 °C	-20 °C+70 °C	-20 °C+70 °C	-20 °C+70 °C
Storage temperature minmax.	-40 °C+85 °C	-40 °C+85 °C	-40 °C+85 °C	-40 °C+85 °C
Rel. humidity during operation minmax. (non-condensing)		5 - 95 %	5 - 95 %	5 - 95 %
Terminal type			Push-in terminal, pluggable	
Reset switch	Yes	Yes	Yes	Yes
DIP switch	Yes	Yes	Yes	Yes
Dimensions				
nac tal. /	60.3	60.3	60.3	78
Width (mm)	00.5			
Width (mm) Height (mm)	137.9	137.9	137.9	137.9
Height (mm) Depth (mm)			137.9 164	137.9 164

 $^\star\text{Combo-Ports:}$ Port number as 10/100/100 RJ45 port or SFP port

GENERAL TECHNICAL DATA FOR THE SERIES			
Mounting method	Top-hat rail		
Protection class	IP30		
Housing material	Aluminum		
Diagnosis display	LEDs		
MTBF	11 years		
RoHs	Yes		
Norms and approvals	FCC Part 15 Class A, CE, UL, cULus, CSA		

MANAGED GIGABIT SWITCHES WIENET L2MS-G SERIES

wienet Managed Gigabit series offers full industrial functionality. The series was developed for an extremely reliable, error-tolerant and extremely fast network connection in harsh environments. The wienet Managed Gigabit series in the compact top-hat rail housing design allows the user to choose between various connection combinations. The Profinet CC-B and Ethernet/IP-compatible switches are designed specifically for the automation sector.





- + Full gigabit power on all ports
- + More data flow control on the network
- + Data flow optimization through segmentation via VLANs
- + Ethernet packet prioritization for data with real-time requirement
- + PoE+ support, i.e. full 30 W on every PoE port
- + Suitable for Profinet up to CC-B and Ethernet IP
- + Ring topologies ERPS, RSTP, STP, MRP (Client)
- + IEEE 1588v2 Precision Time Protocol HW-Based Transparent Clock



PERFORMANCE FEATURES

Store and forward switching mode + Switch method:

Ethernet packet prioritization for data + Prioritization:

with real-time requirement

+ Configuration: Web interface

LEDs, web interface, SNMP, bus protocol, + Diagnosis:

relay alarm outputs

Redundant power supply + Power supply:

Broad voltage input 9 - 57 V DC

+ Ambient temperature: -40 °C to +75 °C

+ Number of ports: 4 to 12 ports









MANAGED GIGABIT SWITCHES · **WIENET** L2MS-G **TECHNICAL DATA**









Description	wienet L2MS 4G	wienet L2MS 4G-4PoE	wienet L2MS-4G-2SFP	wienet L2MS 4G-2PoE-2SFP
Art. No.	83.040.0300.0	83.040.0301.0	83.040.0302.0	83.040.0303.0
Technical data Ethernet				
Number of ports	4	4	4	4
10/100 RJ45	4	4	2	2
SFP	-	-	2	2
PoE	-	4	-	2
Switch properties	C. 15 1	C. 15 1	C. 15 1	0 15 1
Transmission type	Store and Forward	Store and Forward	Store and Forward	Store and Forward
Ethernet Standards IEEE	802.3/802.3u/802.3z/802.3 ab/802.3Q/802.3p/802.3x/ 802.3af/802.3at/802.3az/ 802.1D-2004/802.1s/802.1w/ 802.1X/802.3ad	802.3/802.3u/802.3z/802.3 ab/802.3Q/802.3p/802.3x/ 802.3af/802.3at/802.3az/ 802.1D-2004/802.1s/802.1w/ 802.1X/802.3ad	802.3/802.3u/802.3z/802.3 ab/802.3Q/ 802.3p/802.3x/ 802.3af/802.3at/802.3az/ 802.1D-2004/802.1s/802.1w/ 802.1X/802.3ad	802.3/802.3u/802.3z/802.3 ab/802.3Q/802.3p/802.3x/ 802.3af/802.3at/802.3az/ 802.1D-2004/802.1s/802.1w/ 802.1X/802.3ad
Transmission length	100 m	100 m	100 m	100 m
Topology	Lines, star, mains, ring, meshes	Lines, star, mains, ring, meshes	Lines, star, mains, ring, meshes	Lines, star, mains, ring, meshes
Supported protocols	ProfiNet (CC A, CC B), Ethernet-IP, Modbus-TCP	ProfiNet (CC A, CC B), Ethernet-IP, Modbus-TCP	ProfiNet (CC A, CC B), Ethernet-IP, Modbus-TCP	ProfiNet (CC A, CC B), Ethernet-IP, Modbus-TCP
Packet Buffer Size	12 Mbits	12 Mbits	12 Mbits	12 Mbits
Data flow control	Back pressure and pause frame-based flow control schemes	Back pressure and pause frame-based flow control schemes	Back pressure and pause frame-based flow control schemes	Back pressure and pause frame-based flow control schemes
MAC address table	16K	16K	16K	16K
Priority levels	8	8	8	8
VLAN	VLAN ID 1-4094	VLAN ID 1-4094	VLAN ID 1-4094	VLAN ID 1-4094
Technical features				
Operating voltage minmax.	9 - 57 V DC	9 - 57 V DC	9 - 57 V DC	9 - 57 V DC
Redundant power supply	2 power inputs	2 power inputs	2 power inputs	2 power inputs
Power consumption max.	12.6 W	12.6 W	12.6 W	12.6 W
Output with PoE ports max.	-	120 W	-	60 W
Relay output max.	2x 1 A / 24 V DC	2x 1 A / 24 V DC	2x 1 A / 24 V DC	2x 1 A / 24 V DC
	,		-20 °C+70 °C	-20 °C+70 °C
Operating temperature min -may	- /() *(+ /() *(-/() ·(+/() ·(
	-20 °C+70 °C -40 °C +85 °C	-20 °C+70 °C -40 °C +85 °C		
Storage temperature minmax. Rel. humidity during operation minmax.	-40 °C+85 °C	-20 °C+70 °C -40 °C+85 °C 5 - 95 %	-40 °C+85 °C 5 - 95 %	-40 °C+85 °C 5 - 95 %
Storage temperature minmax. Rel. humidity during operation minmax. (non-condensing)	-40 °C+85 °C 5 - 95 %	-40 °C+85 °C 5 - 95 %	-40 °C+85 °C 5 - 95 %	-40 °C+85 °C 5 - 95 %
Storage temperature minmax. Rel. humidity during operation minmax. (non-condensing) Terminal type	-40 °C+85 °C 5 - 95 % Push-in terminal, pluggable	-40 °C+85 °C 5 - 95 % Push-in terminal, pluggable	-40 °C+85 °C 5 - 95 % Push-in terminal, pluggable	-40 °C+85 °C 5 - 95 % Push-in terminal, pluggable
Storage temperature minmax. Rel. humidity during operation minmax. (non-condensing) Terminal type Reset switch	-40 °C+85 °C 5 - 95 %	-40 °C+85 °C 5 - 95 %	-40 °C+85 °C 5 - 95 %	-40 °C+85 °C 5 - 95 %
Storage temperature minmax. Rel. humidity during operation minmax. (non-condensing) Terminal type Reset switch DIP switch	-40 °C+85 °C 5 - 95 % Push-in terminal, pluggable Yes	-40 °C+85 °C 5 - 95 % Push-in terminal, pluggable Yes	-40 °C+85 °C 5 - 95 % Push-in terminal, pluggable Yes	-40 °C+85 °C 5 - 95 % Push-in terminal, pluggable Yes
Storage temperature minmax. Rel. humidity during operation minmax. (non-condensing) Terminal type Reset switch DIP switch Dimensions	-40 °C+85 °C 5 - 95 % Push-in terminal, pluggable Yes Yes	-40 °C+85 °C 5 - 95 % Push-in terminal, pluggable Yes Yes	-40 °C+85 °C 5 - 95 % Push-in terminal, pluggable Yes Yes	-40 °C+85 °C 5 - 95 % Push-in terminal, pluggable Yes Yes
Storage temperature minmax. Rel. humidity during operation minmax. (non-condensing) Terminal type Reset switch DIP switch Dimensions Width (mm)	-40 °C+85 °C 5 - 95 % Push-in terminal, pluggable Yes Yes	-40 °C+85 °C 5 - 95 % Push-in terminal, pluggable Yes Yes	-40 °C+85 °C 5 - 95 % Push-in terminal, pluggable Yes Yes	-40 °C+85 °C 5 - 95 % Push-in terminal, pluggable Yes Yes
Operating temperature minmax. Storage temperature minmax. Rel. humidity during operation minmax. (non-condensing) Terminal type Reset switch DIP switch Dimensions Width (mm) Height (mm) Depth (mm)	-40 °C+85 °C 5 - 95 % Push-in terminal, pluggable Yes Yes	-40 °C+85 °C 5 - 95 % Push-in terminal, pluggable Yes Yes	-40 °C+85 °C 5 - 95 % Push-in terminal, pluggable Yes Yes	-40 °C+85 °C 5 - 95 % Push-in terminal, pluggable Yes Yes

MANAGED GIGABIT SWITCHES · **WIENET** L2MS-G **TECHNICAL DATA**





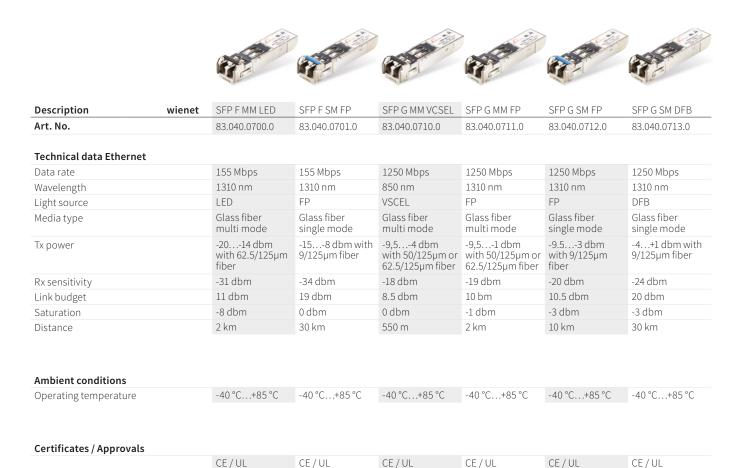




Description	wienet L2MS 8G	wienet L2MS 8G-4SFP	wienet L2MS 8G-4PoE-4SFP	wienet L2MS 8G-8PoE
Art. No.	83.040.0310.0	83.040.0312.0	83.040.0313.0	83.040.0314.0
Technical data Ethernet				
Number of ports	8	8	8	8
10/100 RJ45	8	4	4	8
SFP	-	4	4	-
PoE	-	-	4	8
Switch properties				
Transmission type	Store and Forward	Store and Forward	Store and Forward	Store and Forward
Ethernet Standards IEEE	802.3/802.3u/802.3z/802.3 ab/802.3Q/802.3p/802.3x/ 802.3af/802.3at/802.3az/ 802.1D-2004/802.1s/802.1w/ 802.1X/802.3ad	802.3/802.3u/802.3z/802.3 ab/802.3Q/802.3p/802.3x/ 802.3af/802.3at/802.3az/ 802.1D-2004/802.1s/802.1w/ 802.1X/802.3ad	802.3/802.3u/802.3z/802.3 ab/802.3Q/802.3p/802.3x/ 802.3af/802.3at/802.3az/ 802.1D-2004/802.1s/802.1w/ 802.1X/802.3ad	802.3/802.3u/802.3z/802.3 ab/802.3Q/802.3p/802.3x/ 802.3af/802.3at/802.3az/ 802.1D-2004/802.1s/802.1w/ 802.1X/802.3ad
Transmission length	100 m	100 m	100 m	100 m
Topology	Lines, star, mains, ring, meshes	Lines, star, mains, ring, meshes	Lines, star, mains, ring, meshes	Lines, star, mains, ring, meshes
Supported protocols	ProfiNet (CC A, CC B), Ethernet-IP, Modbus-TCP			
Packet Buffer Size	12 Mbits	12 Mbits	12 Mbits	12 Mbits
Data flow control	Back pressure and pause frame-based flow control schemes	Back pressure and pause frame-based flow control schemes	Back pressure and pause frame-based flow control schemes	Back pressure and pause frame-based flow control schemes
MAC address table	16K	16K	16K	16K
Priority levels	8	8	8	8
VLAN	VLAN ID 1-4094	VLAN ID 1-4094	VLAN ID 1-4094	VLAN ID 1-4094
Technical features				
Operating voltage minmax.	9 - 57 V DC			
Redundant power supply	2 power inputs	2 power inputs	2 power inputs	2 power inputs
Power consumption max.	12.6 W	12.6 W	12.6 W	12.6 W
Output with PoE ports max.	-	-	120 W	240 W
Relay output max.	2x 1 A / 24 V DC			
Operating temperature minmax.	-20 °C+70 °C	-20 °C+70 °C	-20 °C+70 °C	-20 °C+70 °C
Storage temperature minmax.	-40 °C+85 °C	-40 °C+85 °C	-40 °C+85 °C	-40 °C+85 °C
Rel. humidity during operation minmax. (non-condensing)	5 - 95 %	5 - 95 %	5 - 95 %	5 - 95 %
Terminal type	Push-in terminal, pluggable	Push-in terminal, pluggable	Push-in terminal, pluggable	Push-in terminal, pluggable
Reset switch	Yes	Yes	Yes	Yes
DIP switch	Yes	Yes	Yes	Yes
Dimensions				
Width (mm)	54	54	54	54
Height (mm)	145	145	145	145
Depth (mm)	113	113	113	113
Weight	approx. 800 g	approx. 800 g	approx. 800 g	approx. 800 g

GENERAL TECHNICAL DATA FOR THE SERIES			
Mounting method	Top-hat rail		
Protection class	IP30		
Housing material	Aluminum		
Diagnosis display	LEDs		
MTBF	20 years		
RoHs	Yes		
Norms and approvals	FCC Part 15 Class A, CE, UL, cULus, CSA		

WIENET SWITCHES · **SFP TRANSCEIVER** · ACCESSORIES **TECHNICAL DATA**



WIENET SWITCHES · SFP TRANSCEIVER · ACCESSORIES TECHNICAL DATA



Description	wienet SFP F/E (auto-neg) RJ45
Art. No.	83.040.0715.0

Technical data

Data rate	10/100/1000 Mbps
Max. data transfer rate	1.25 Gbps
Auto-negotiation	Yes
Number of RJ45 ports	1
Media type	Copper

Standards

IEEE 802.3ab 1000BASE-T	19 dbm
Distance	100m

Ambient conditions

Operating temperature 0 °C...+70 °C

Certificates / Approvals

CE/UL

WIENET WLAN ACCESS POINT

Today, WLAN networks are everywhere and this trend is also taking hold in industrial applications for which the new wienet AP-ETH-A Access Point was developed. Access Points from the wienet product range allow various devices to make a WLAN connection to the network via one Ethernet interface, or to connect various WLAN/LAN networks to each other.





- + When programmable or configurable control units are not impossible or difficult to access
- + When a software technician wants to have cable-free access to the machine
- + For portable applications such as automated transport systems in logistics applications
- + Generate a dedicated machine WLAN
- + Can be used as WLAN bridges
- + Link existing, wired end devices to a WLAN network (Client mode)



PERFORMANCE FEATURES

+ Network connection: LAN or WLAN+ Configuration: Web interface

+ Antenna: integrated or external via SMA connection

+ Power supply: 9 to 28 V DC

+ Ambient temperature: -5 °C up to +55 °C + Number of LAN ports: 1 or 3 via RJ45



WLAN ACCESS POINT **WIENET** AP-ETH-A



SUITABLE AS:

+ Access point: LAN → WLAN

+ WLAN router: LAN & WLAN

 $WAN \rightarrow WLAN$

+ Network bridge: WLAN → LAN

WLAN → WLAN (& LAN) – repeater

+ LAN cable substitute: LAN → WLAN tunnel → LAN



GANTRY CRANE + INDUSTRIAL CRANE

Simple programming and maintenance from the ground up.



AUTOMATED **RACK SYSTEMS**

Programming and monitoring from a safe distance.



AUTOMATED TRANSPORT VEHICLES

Programming and status request during operation.

WLAN ACCESS POINT · WIENET AP TECHNICAL DATA









Description	wienet AP-ETH-A	wienet AP-ETH-A-A	wienet AP 3P ETH -A	wienet AP 3P ETH-A-A
Art. No.	83.040.0050.0	83.040.0051.0	83.040.0052.0	83.040.0053.0
Technical data				
Nominal voltage minmax.	9 to 28 V DC	9 - 28 V DC	9 - 28 V DC	9 - 28 V DC
Output (24 V DC)	ca. 1 W	ca. 1 W	ca. 1 W	ca. 1 W

WLAN

Wireless LAN standard	IEEE 802.11n/g/b	IEEE 802.11n/g/b	IEEE 802.11n/g/b	IEEE 802.11n/g/b
Frequency	2.42.4835 GHz	2.42.4835 GHz	2.42.4835 GHz	2.42.4835 GHz
Transmission power	<100 mW	<100 mW	<100 mW	<100 mW
Transfer rate	150 Bd	150 Bd	150 Bd	150 Bd
Data rate max.	150 Mbit/s	150 Mbit/s	150 Mbit/s	150 Mbit/s
Reliability	WEP, WPA, WPA2 PSK + EA	WEP, WPA, WPA2 PSK + EA	WEP, WPA, WPA2 PSK + EA	WEP, WPA, WPA2 PSK + EA
Antenna	Integrated	External via RP-SMA socket	Integrated	External via RP-SMA socket

Ethernet (LAN)

Number of RJ-45 sockets	1	1	3	3
Medium	Twisted pair 10/100BaseT	Twisted pair 10/100BaseT	Twisted pair 10/100BaseT	Twisted pair 10/100BaseT

Ambient conditions

Operating temperature minmax.	-5 °C+55 °C	-5 °C+55 °C	-5 °C +55 °C	-5 °C +55 °C
Storage temperature minmax.	-20 °C+60 °C	-20 °C+60 °C	-20 °C+60 °C	-20 °C+60 °C
Rel. humidity during operation minmax. (non-condensing)	5 - 93 %	5 - 93 %	5 - 93 %	5 - 93 %
Condensation	Not permitted	Not permitted	Not permitted	Not permitted

Dimensions

Width (mm)	22.5	22.5	22.5	22.5
Height (mm)	96.5	96.5	96.5	96.5
Depth (mm)	91.5	101.5	91.5	101.5
Weight	approx. 95 g	approx. 97 g	Approx. 106 g	approx. 110 g

GENERAL TECHNICAL DATA FOR THE SERIES		
Mounting method	DIN rail (top hat rail) 35 mm	
Protection class	IP20	
Housing material	Plastic	
Connection type	Plug-in screw terminal	
Connection cross-section	$2 \times 0.14 - 0.75 \text{mm}^2 / 1 \times 0.14 - 2.5 \text{mm}^2$	
Diagnosis display	LEDs (green/yellow)	
RESET button	< 3 s restart / 5-30 s restart with factory settings	
RoHs	Yes	
Norms and approvals	CE	

WLAN ACCESS POINT · WIENET AP · ACCESSORIES





Description	wienet Antenne 15854v2 WIFI	wienet Antenne 15874v2 WIFI
Art. No.	F0.000.0037.4	F0.000.0037.5
Technical data		
Frequency	2.4 GHz	2.4 GHz
Connection	SMA/M-RP	SMA/R
Cable length	2.5 m	5 m
Mounting method	Magnetic holder	Mast and wall mounting (incl. bracket)
Dimensions		
Midtle (mane)	29	48
Width (mm)	23	10
Width (mm) Height (mm)	223	82

ACCESSORIES

Patch-cables RJ45



Туре	Art. No.	PU
wienet Patch-cables MOD ZBH RJ45 0,25 m	78.999.4000.0	1
wienet Patch-cables MOD ZBH RJ45 0,5 m	78.999.4100.0	1
wienet Patch-cables MOD ZBH RJ45 1,0 m	78.999.4200.0	1
wienet Patch-cables MOD ZBH RJ45 2,0 m	78.999.4300.0	1
wienet Patch-cables MOD ZBH RJ45 3,0 m	78.999.4400.0	1
wienet Patch-cables MOD ZBH RJ45 5,0 m	78.999.4500.0	1
wienet Patch-cables MOD ZBH RJ45 7,5 m	78.999.4600.0	1
wienet Patch-cables MOD ZBH RJ45 10 m	78.999.4700.0	1

OUR SECTOR KNOWLEDGE.

We have developed special industry knowledge in a wide variety of specialized fields. This forms the basis of our successful solutions.



Machine and system construction



Building installation



Heating, ventilation and air conditioning systems



Light technology



Combustion technology



Conveying technology



Wind energy and Photovoltaic



Lifts and escalators

OUR **SOLUTIONS** RANGE.



Energy distribution in floors and ceilings



Plug-in electrical installations



Technology for building automation systems



System distribution boxes



Connectors/connection technology for energy distribution



Safety components



Process and communication technology



Control panel technology, DIN rail terminal blocks



All brochures from Wieland Electric are available for download on our website.



https://www.wieland-electric.com/en/support/downloads

Interesting for you

WIENET INDUSTRIAL AUTOMATION

Solutions for industrial communication Part No. 0810.1



WIPOS CATALOG

Power supplies for plant and machinery **Part No. 0821.1**





Wieland on YouTube

See our solutions in motion





Technical consultation

Industrial Solutions

Email: industry@wieland-electric.com

Worldwide: https://wie.li/contactinternational





ONLY **ONE TAP** AWAY

Scan QR code – view products in the

Our Wieland E-Shop

Over 25,000 products - anytime

In our online store you will find all the information about our products, prices, and technical data.

Order easily and conveniently online, and check availability.

https://eshop.wieland-electric.com





HEADQUARTERS

Wieland Electric GmbH Brennerstraße 10 – 14 96052 Bamberg · Germany

Phone +49 951 9324-0 Fax +49 951 9324-198 info@wieland-electric.com

0801.1 MC 11/20

Represented in over 70 countries worldwide:

www.wieland-electric.com